

your complete office solution...




Bistro & Café Table

design > supply > deliver > install



gather, dine & work



With its simplicity of form, combined with modern connectivity points, Crew tables provide a more modern, intelligent approach to table solutions in meeting rooms and breakout zones. Available in a number of sizes, shapes and wood finishes, the Crew table and bench combination provides the perfect answer for a less corporate modern office and promotes a more social aspect to the working day.









DINING TABLES

800mm deep rectangular dining tables

code	width	depth	height
CT16	1600	800	755
CT18	1800	800	755



LARGE DINING TABLES

1000mm deep rectangular dining tables

code	width	depth	height
CT16L	1600	1000	755
CT18L	1800	1000	755



POWER READY LARGE DINING TABLES

1000mm deep rectangular dining tables with cut out, tray and lid 382×132 mm

code	width	depth	height
CT16LD	1600	1000	755
CT18LD	1800	1000	755

4

Frame colours

Solid wood frames stained in a choice of 3 colours.

Add suffix to product code when ordering



Worktable system available in various sizes to suit any office space Table top manufactured from 25mm MDF with a choice of laminate finishes Chamfered table top edges stained to match frame Solid oak leg frames with complementary benches and seating



POSEUR TABLES

800mm deep rectangular poseur tables

code	width	depth	height
CTP-16	1600	800	1050
CTP-18	1800	800	1050



LARGE POSEUR TABLES

1000mm deep rectangular poseur tables

code	width	depth	height
CTPL-16	1600	1000	1050
CTPL-18	1800	1000	1050



POWER READY LARGE POSEUR TABLES

1000mm deep rectangular poseur tables with cut out, tray and lid 382 \times 132mm

code	width	depth	height
CTPL-16D	1600	1000	1050
CTPL-18D	1800	1000	1050





CDC-SH

Fully upholstered chair with wooden legs						
Width 465 • Depth 510 • Height 860						
Fabric A	Fabric bands					

CLS-R

Upholstered low stool with wooden legs					
Width 390 • Depth 390 • Height 460					
Fabric bands A B C D E F					F



DINING BENCH

Dining bench with wooden legs						
code width depth height						
CB-14	1400	400	440			
CB-16	1600	400	440			



CBU-14

Dining bench with upholstered seat pad					
Width 1400 • Depth 400 • Height 480					
Fabric A	bands B	с	D	E	F

CBU-16

Dining bench with upholstered seat pad					
Width 1600 • Depth 400 • Height 480					
Fabric A	bands B	с	D	E	F

Available as a dining chair, stool or bench with matching tables Solid wood legs to deliver a combination of form, function, comfort, detail and aesthetics Coordinate the look with the matching Crew table or have a bit of fun and mix it up Robust construction which is ideal for contract and retail settings



CCT500-S Square coffee table with wooden legs Width 500 • Depth 500 • Height 450




CCT600-C Circular coffee table with wooden legs Width 600 • Depth 600 • Height 450





multi-purpose benching solution



The Otto table and bench system offers a clever meeting space solution for any office breakout space with its hard-wearing table top and classic leg design. The table and bench combination avoids a mismatched look and adds a consistent look and feel to any space, and if you wish to enhance the look of the bench by including a touch of colour, fabric seat pads can be added to make them more comfortable.









DINING TABLE

Dining table with powder coated steel frame


code	width	depth	height
TAOT1200	1200	700	710
TAOT1800	1800	700	710



DINING BENCH

Dining bench with powder coated steel frame

code	width	depth	height
LB1050	1050	350	425
LB1650	1650	350	425



LBSP1050

Dining bench with upholstered seat pad and powder coated frame

Width 1050 • Depth 350 • Height 455								
Fabric A	bands B	с	D	E	F			

LBSP1650

Dining bench with upholstered seat pad and powder coated frame

Width 1	Width 1650 • Depth 350 • Height 455							
Fabric A	bands B	с	D	E	F			

Frame colours

Frames available in Black and Silver powder coated finishes.

Add suffix to product code when ordering



Table tops manufactured from 25mm MDF with a choice of laminate finishes Perfect for informal and relaxed breakout environments and canteen locations Allows employees the option of standing or higher sitting away from the desk Available with matching stools in matching black, or silver frame finishes



POSEUR TABLE

Poseur table with powder coated steel frame

code	width	depth	height
PTAOT1200	1200	700	710
PTAOT1800	1800	700	710



HIGH BENCH

Poseur bench with powder coated steel frame

code	width	depth	height
HB1050	1050	350	755
HB1650	1650	350	755



HBSP1050

Posuer bench with upholstered seat pad and powder coated frame

Width 1050 • Depth 350 • Height 785								
Fabric A	bands B	с	D	E	F			

HBSP1650

Posuer bench with upholstered seat pad and powder coated frame

Width 1650 • Depth 350 • Height 785 Fabric bands A B C D E F



stylish benching solution



The Slab table and bench combination makes a real visual impact, with its stylish, chunky laminated top and leg panels that make it stand out in any breakout space or office canteen. The beauty of the Slab table and bench is all in the finish and colour. The table can be produced in a choice of laminate finishes and the bench seating is complemented with an upholstered seat pad available in a wide range of fabric options.









DINING TABLE

Dining table with slab end legs

code	width	depth	height
STA12	1200	700	710
STA16	1600	700	710
STA20	2000	700	710
STA24	2400	700	710



DINING BENCH

Dining bench with slab end legs

code	width	depth	height
SB10	1000	350	460
SB14	1400	350	460
SB18	1800	350	460
SB22	2200	350	460



UPHOLSTERED BENCH

Dining bench with upholstered seat pad and slab end legs

code	width	depth	height
SBU10	1000	350	490
SBU14	1400	350	490
SBU18	1800	350	490
SBU22	2200	350	490

code	A	В	С	D	E	F
SBU10						
SBU14						
SBU18						
SBU22						

Table top and leg panels manufactured from 50mm MDF with slab ends Combine the outer and inner laminate colours with a choice of edge details Optional upholstered seat pads on benches in a choice of fabric colours Available with integrated power supply built in to the table



POSEUR TABLE

Poseur table with slab end legs

code	width	depth	height
SPTA12	1200	700	1050
SPTA16	1600	700	1050



15

Slab



Head Office: Southern Depot

Marsh Road | Lords Meadow Trading Estate | Crediton | Devon | EX17 1EU Sales: Tel: 01363 775411 | Fax: 01363 772467

Northern Depot

Unit 4 Heathfield Business Park | Heathfield Street | Elland Halifax | Yorkshire | HX5 9AE Sales: Tel:01422 311276 | Fax:01422 311278

www.universalofficesolutions.co.uk Email:sales@uosltd.co.uk

2021